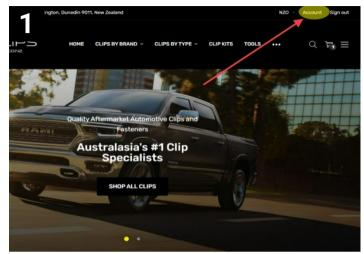
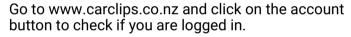
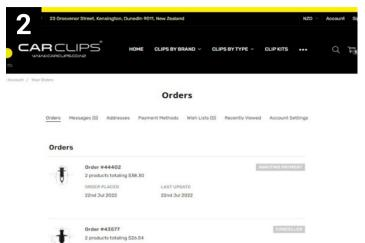


How to place a Clip Station order on the **Carclips**

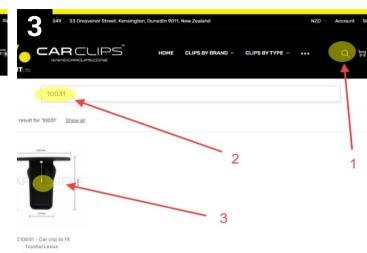




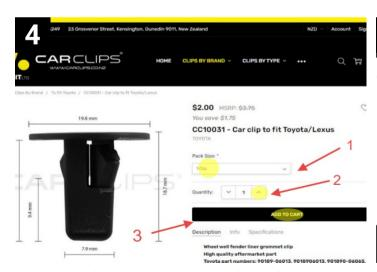




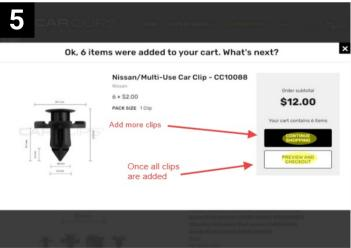
If you are not logged in enter your login and password. Once logged in you will see your previous orders list.



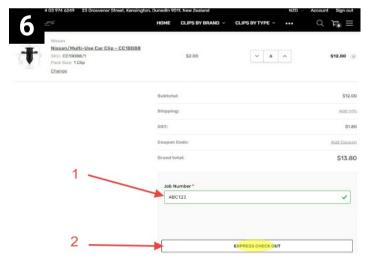
Click on the search icon and type in the desired code. Next click on the clip image.



Make sure the pack size is set to "1 clip", then adjust If more clips are required, click continue shopping & the quantity to the amount you need, and click add to repeat steps 3 and 4. Otherwise click "Preview and cart.



checkout"



On the cart, enter your job number and click on the express checkout button. Congratulations - you're done!

Process Ref. No: 3 Revision: 1.002 Revision date: 04/08/2022 Date: 05/08/2022 Page 1 of 1

CYCLE TIME: 1m

Author: Gary Senior